PARENTS' GUIDE TO DEVICE USE FOR HOME-BASED LEARNING (HBL)

NAVIGATING YOUR DEVICE

Getting Started

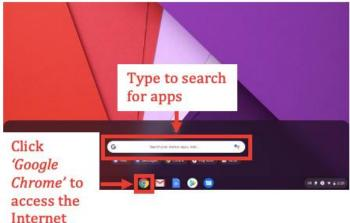
Key applications have been pre-loaded on your device.

Refer to the screenshots below to learn how to access your files , applications and internet.

Windows



Chromebook



Android Tablet



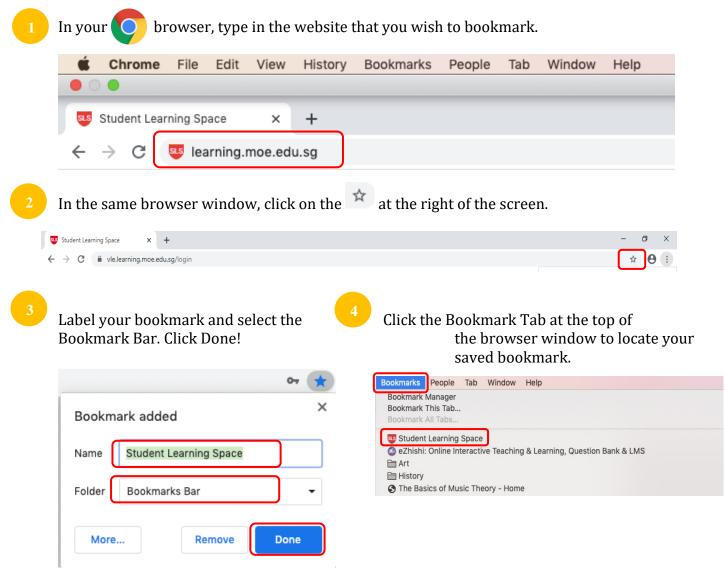
Macintosh





Bookmarking Website Links

Use bookmarks or folders to organise frequently used websites so that you can easily access them.



Suggested Website Links to Bookmark

Below are some suggested websites that you should get your child to bookmark.



https://learning.moe.edu.sg

TROUBLE-SHOOTING SLS

Student Learning Space (SLS) Self-Help STUDENT LEARNING SPACE



Forgot SLS Password

Step 1: Your child can self-reset password using FORGOT PASSWORD Reset Link Step 2: Your child can self-reset password by Answering Security Questions Step 3: Contact School's Helpdesk or Subject Teacher to reset your child's password Step 4: Contact SLS Helpdesk to reset their password



Forgot SLS Username

Your child's username is usually the first 5 characters of their full name and last 4 digits of their birth cert or NRIC together with the alphabet, e.g. TANAH2345X.

If your child is still unable to obtain his / her Username, please contact their Form / Subject Teacher.



Unable to login after many failed attempts

Step 1: Try self-help to reset your child's password first Step 2: Contact School's Helpdesk or Subject Teacher to reset your child's password Step 3: Contact SLS Helpdesk to reset their password

Other Login Issues

The SLS Helpdesk information can be found at Login Troubleshooting at the footer of the Login Page footer.



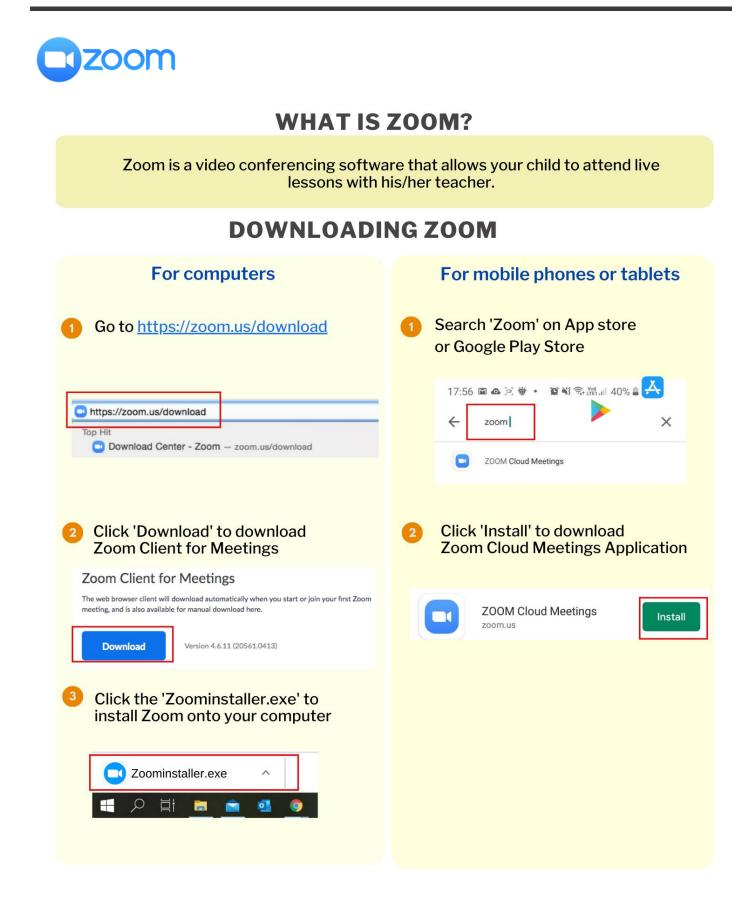
Some Helplines

You can contact the following if you require additional support on SLS and devices.

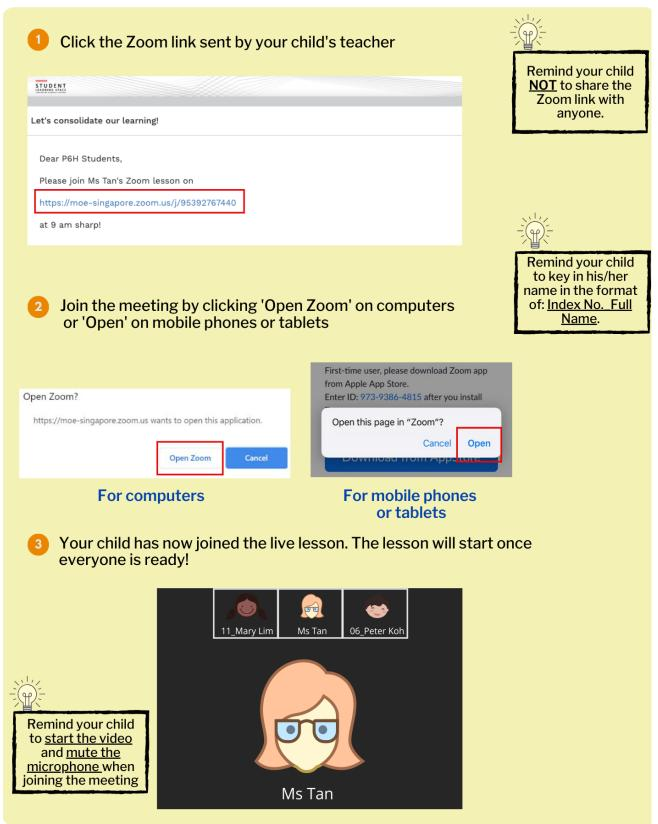


For SLS Helpdesk: 6702 6513 or <u>helpdesk@sls.infinity.com</u> (Mon-Fri, 4pm – 9pm, Sat: 9am – 3pm)

The helpdesk will need to verify your child's identity using the <u>security questions</u> that your child had set up when his / her account was first activated.



JOINING A ZOOM MEETING





WHAT IS GOOGLE MEET?

Google Meet is a video conferencing software that allows your child to attend live lessons with his/her teacher.

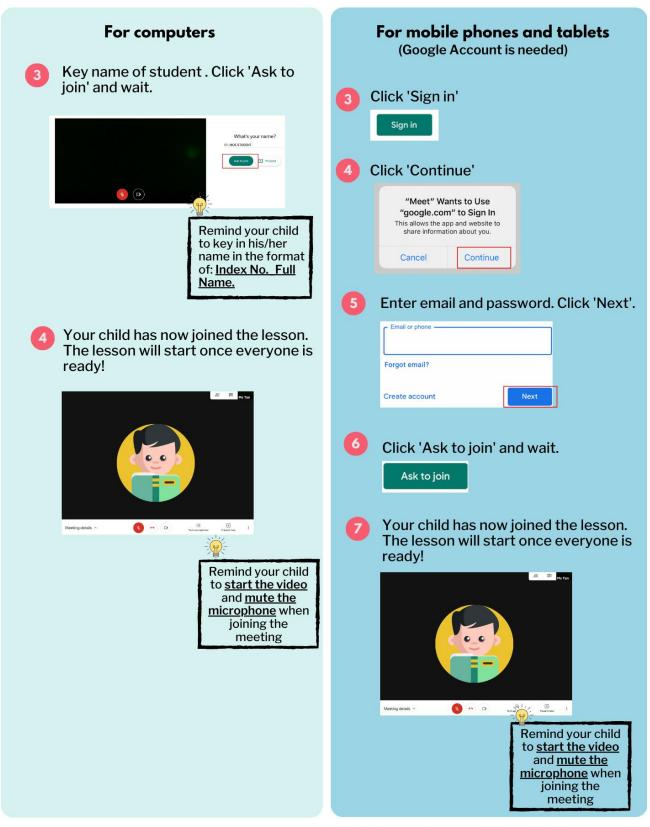
DOWNLOADING GOOGLE MEET (ONLY FOR MOBILE PHONES AND TABLETS)

Downloading Google Meet is only necessary for students who are <u>using</u> mobile phones or tablets.

Search 'Google Me	t' on App store 🙏 or Google Play Store ≽	
Q google meet	8	
2 Download and inst	l 'Hangouts Meet by Google' on the device	
ि Hangouts Meet b Team Video Meetings ★★★☆☆ 139		

JOINING A GOOGLE MEETING

ne to discuss!		
		Remind your child
		NOT to share the
1		meeting URL with
p!		anyone
ising Google Mo nera and microp		ou might have to allow "Meet" to u
		ou might have to allow "Meet" to u
1	lents, is Tan's Google Meet lesson on google.com/wuc-miau-tvx	lents, Is Tan's Google Meet lesson on google.com/wuc-miau-tvx



* If your school has a School Managed System/ G-Suite Account, you might have to follow different steps to join a Google meeting.